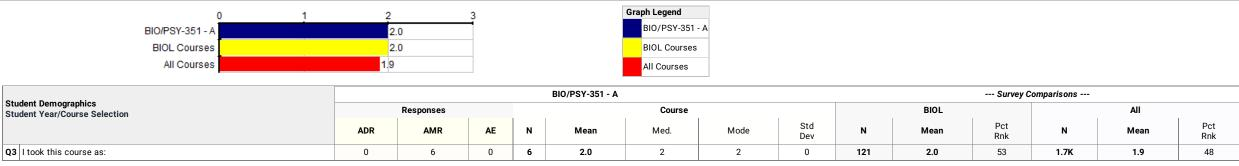


Responses: [FY] first year=1 [S] sophomore=2 [J] junior=3 [S] senior=4 [GRA] GRAD=5 [P] PBPM=6
Pct Rnk: Percentile Rank (100 is best, calculated vs. precise Mean)

Q2 - If your class year is other, please specify.



Responses: [ADR] a distributional requirement=1 [AMR] a major/minor requirement=2 [AE] an elective=3

Pct Rnk: Percentile Rank (100 is best, calculated vs. precise Mean)

Q4 - If the reason you took the course is other, please explain.

0 BIO/PSY-351 - A BIOL Courses All Courses	1 2 3 4 5 6 7 6.0 5.7 6.1	Graph Legend  BIO/PSY-351 - A  BIOL Courses  All Courses										
Course Questions General Questions		Responses SD 0 0 0 0	0 SA	BIO/PSY-351 - A	Course Med.	Mode S		BIOL Mean	Survey Co	mparisons N	All Mean	Pct Rnk
Q5 There were aspects of the course that were especi	ially effective in helping you learn.	0 0 0 1 1	1 3	6 6.0	6.5	7 1	15 <b>122</b>	5.7	38	1.8K	6.1	33

Responses: [SD] Strongly Disagree=1 [0] 0=2 [0] 0=3 [0] 0=4 [0] 0=5 [0] 0=6 [SA] Strongly Agree=7

Pct Rnk: Percentile Rank (100 is best, calculated vs. precise Mean)

## Q6 - Please explain or comment on the question above .

Response Rate: | 33.33% (2 of 6)

There were plenty of assignments that helped with learning and helping me comprehend topics that I perceived as hard. But some assignments felt like busy work which hinder my motivation to progress and excel beyond the bare minimum. I feel like there should be a balance with the workload given out.

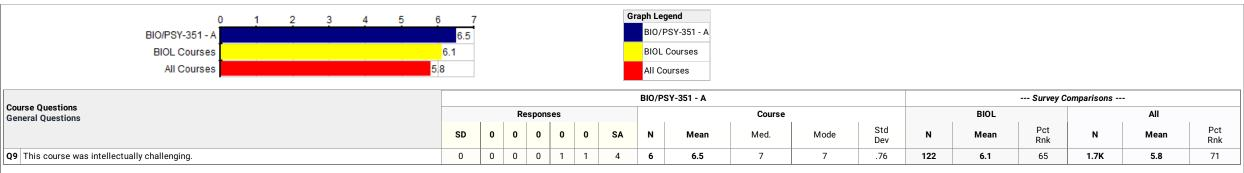
2 The study guides were helpful in understanding what were the major items I needed to know for tests/quizzes. The lecture videos were really accommodating. Even though I learn better through in-class lecture, I know others appreciated having the digital option.

0	1	2	3	4	5	6	7	Graph	ı Leg	end													
BIO/PSY-351 - A			3.3					В	10/P	SY-351	- A												
BIOL Courses			3.	6				В	IOL	ourse	:												
All Courses			3.0					А	II Co	ırses													
									BIO/PS	SY-351 - A									- 11				
Course Questions														01 331 A						Survey Co	omparisons		
Course Questions General Questions									F	espon	es			51 331 A	Course	<u> </u>			BIOL	- Survey Co	omparisons	All	
								\$ SD		espon:		SA	N	Mean	Course Med.	Mode	Std Dev	N		Pct Rnk	N		Pct Rnk

## Q8 - Please explain or comment on the question above.

Response Rate: 16.67% (1 of 6)

The study guides are beneficial, but it is a lot of work sometimes to achieve while also studying for quizzes and tests, preparing for presentations. I felt extremely overwhelmed, and the study guides slowly felt like busywork rather than helpful tools required to be used to help me study. I think assigning the study guides as group work (like in pairs) might help students progress and help each other with specific topics that may be challenging.



## Q10 - Please explain or comment on the question above.

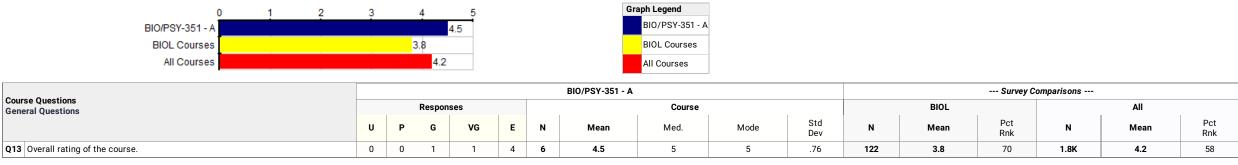
Response Rate: | 33.33% (2 of 6)

1 The topics taught and the overall course material was challenging but interesting to learn.

2 I really liked the content of the course + creating a grant pre-proposal was a fun, yet challenging task to do!

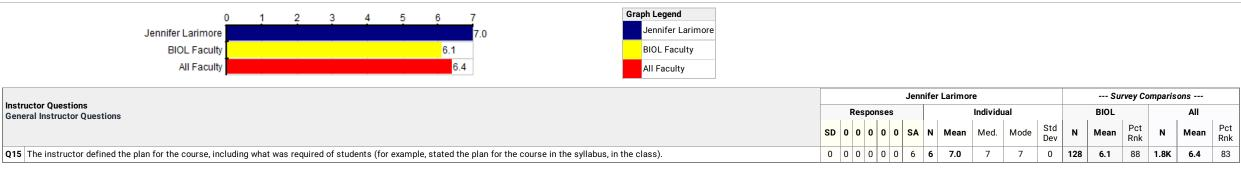
0 BIO/PSY-351 - A BIOL Courses All Courses	1 2 3	4 5	6.7 6.5 6.3		aph Legend BIO/PSY-351 - A BIOL Courses All Courses														
Course Questions General Questions							Resp	onses		PSY-351	A Cours	e			Sur BIOL	rvey Co	mparis	ons All	
General Questions						SD	0 0	0 0	0 SA	N Mean	Med.		Std Dev	N	Mean	Pct Rnk	N	Mean	Pct Rnk
Q11 I made positive contributions to this course (for e	xample, preparing for class,	attending class regula	rly, participating in	in class discussions, and listening to	o others).	0	0 0	0 0	3 3	6 6.5	6.5	6,7	.50	122	6.3	50	1.7K	6.1	61

Q12 - Please explain or comment on the question above.



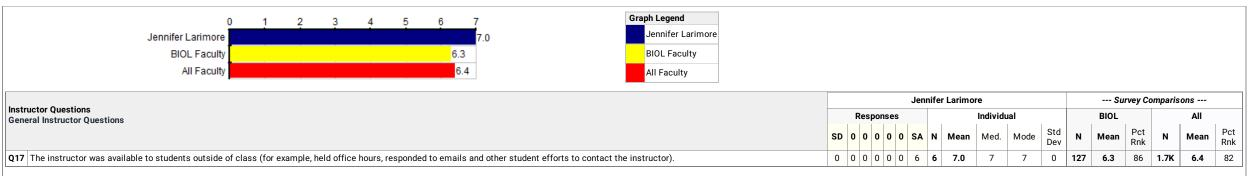
Responses: [U] unsatisfactory=1 [P] poor=2 [G] good=3 [VG] very good=4 [E] excellent=5
Pct Rnk: Percentile Rank (100 is best, calculated vs. precise Mean)

Q14 - Please explain or comment on the question above.



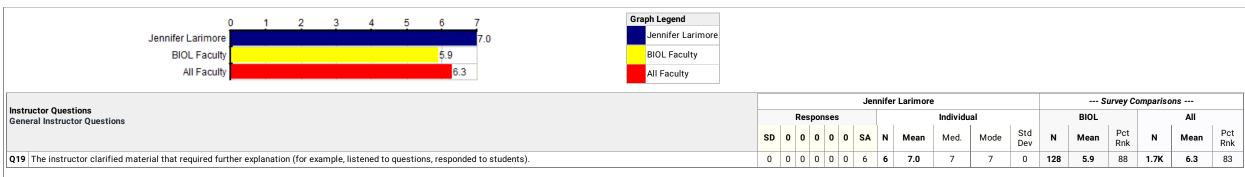
Q16 -	Please	explain o	r comment on	the	question above.
-------	--------	-----------	--------------	-----	-----------------

Faculty: Jennifer Larimore



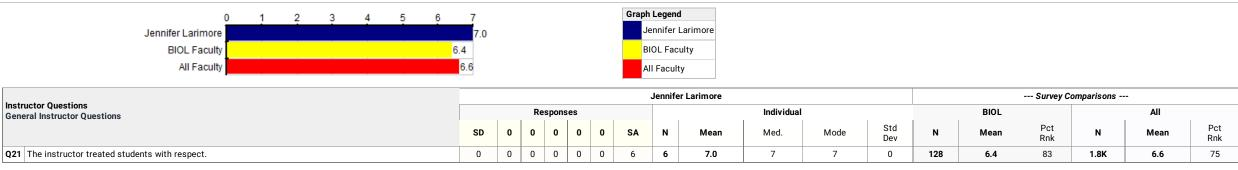
Q18 - Please explain or comment on the question ab	ove.
--	------

Faculty: Jennifer Larimore



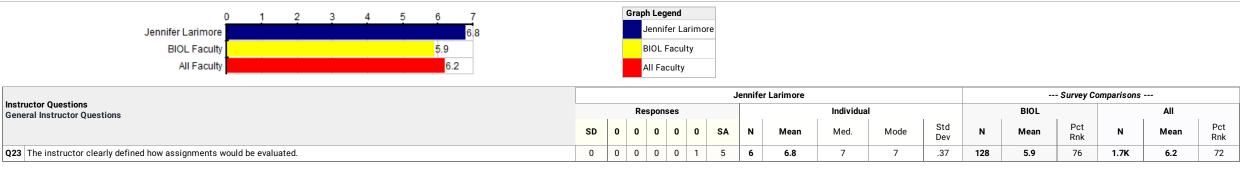
Q20 - Please	explain or	comment	on the	question above.
--------------	------------	---------	--------	-----------------

Faculty: Jennifer Larimore



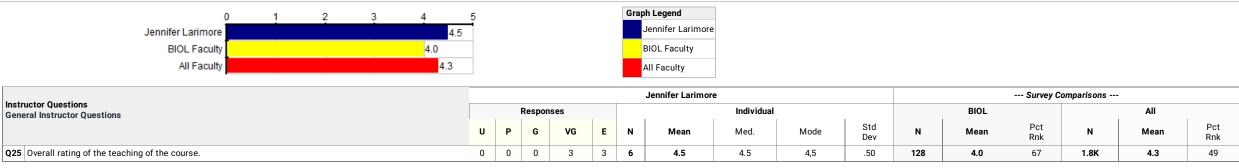
Q22 -	Please	explain or	r comment	on the	question above.
-------	--------	------------	-----------	--------	-----------------

Faculty: Jennifer Larimore



## Q24 - Please explain or comment on the question above.

Faculty: Jennifer Larimore



Responses: [U] unsatisfactory=1 [P] poor=2 [G] good=3 [VG] very good=4 [E] excellent=5
Pct Rnk: Percentile Rank (100 is best, calculated vs. precise Mean)

Q26 - Please	explain or	comment	on the	question	above.
--------------	------------	---------	--------	----------	--------

Faculty: Jennifer Larimore