2020 Fall Evaluations 20/FA (2020)

Course:	BIO-350L ONW -	₹esrch	Neuro	b Lab									Department	: BIOL			
Responsible Faculty:	Jennifer Larimor	è										Response	es / Expected	: 4/9(4	4.44%)		
Overall Mean:	6.3 Strong Disagree5.0 unsatisfactory to2.5 Class year (4 re2.0 Reason for takin	excellen sponses	it (8 re	esponses	s)	;)											
0	1 2	1	4	5	6			Grap	h Legend								
BIO-350L - ONW	2.5							E	310-350L - ONW								
BIOL Courses	2.4							E	BIOL Courses								
All Courses	2.6							l l	All Courses								
							BIO-3	50L - ONW						Survey C	omparisons		
Student Demographics Student Year/Course Selection			R	Responses	6				Course				BIOL			All	
	F	y s	J	s	GRA	Р	N	Mean	Med.	Mode	Std Dev	N	Mean	Pct Rnk	N	Mean	Pct Rnk
	(2	2	0	0	0	4	2.5	2.5	2,3	.50	248	2.4	48	2.5K	2.6	43

Q2 - If your class year is other, please specify.

Response Rate: No participants responded to this question. (0 of 4)

0	1 2		3			Graph Legend								
BIO-350L - ONW	2	.0				BIO-350L - ONV	N							
BIOL Courses	1.9					BIOL Courses								
All Courses	1.9					All Courses								
Student Demographics		Responses			BIO-350L - ONW	Course				BIOL	Survey C	Comparisons	All	
		Responses												
Student Year/Course Selection	ADR	AMR	AE	N	Mean	Med.	Mode	Std Dev	N	Mean	Pct Rnk	N	Mean	Pc Rnl

Q4 - If the reason you took the course is other, please explain.

Response Rate: No participants responded to this question. (0 of 4)

0 BIO-350L - ONW	3 4	5	ō	7.0	Graph Le BIO-	-350L -	onw														
BIOL Courses			5.8		BIOL	L Cour	ses														
All Courses			6.0		All C	Course	5														
Course Questions							Deen			B	810-35	OL - ONW	0					Survey C	omparison		
General Questions					SD			onses 0 0	0	SA	N	Mean	Course Med.	Mode	Std Dev	N	BIOL Mean	Pct Rnk	N	All Mean	P R

Q6 -	6 - Please explain or comment on the question above .									
Res	bonse Rate: 75.00% (3 of 4)									
1	The ability to make an experiment and carry it out (online) was very helpful.									
2	N/A									
3	I like how laid back this course was, even though it was challenging.									

0 1 2 3 4 5 6 7 BIO-350L - ONW 18 18 18 18 18 18 BIOL Courses 3.4 3.1 18 18 18	Graph Legend BIO-350L - ONW BIOL Courses All Courses			
Course Questions	BIO-350L - ONW Responses	Course	Survey Co BIOL	omparisons All
General Questions	SD 0 0 0 0 SA N Mean	Med. Mode Std Dev	N Mean Pct Rnk	N Mean Po
Q7 There were aspects of the course that were not effective in helping you learn.	2 1 1 0 0 0 0 4 1.8	1.5 1 .83	245 3.4 7	2.5K 3.1 1

Q8 - Please explain or comment on the question above.								
Response Rate: 50.00% (2 of 4)								
1 N/A								
2 I can't think of anything that was not effective.								

eneral Questions								Re	sponse	5		1		course	I	Std	BIOL	Pct		All	Pct
ourse Questions								Bo	sponse					Course			BIOL			All	
												BIO-35	DL - ONW					Survey C	comparisons	-	
	All Courses					5.8						All Co	urses								
	BIOL Courses					5.8	_					BIOL C	Courses								
	BIO-350L - ONW					6.3						BIO-35	50L - ONW								
	0	1	2	3 4	5	6	7				G	raph Leg									

0 0 0 0 3 1 4

0

Q9 This course was intellectually challenging.

 Responses:
 [SD]
 Strongly Disagree=1
 [0]
 0=2
 [0]
 0=4
 [0]
 0=5
 [0]
 0=6
 [SA]
 Strongly Agree=7

 Pct Rnk:
 Percentile
 Rank
 (100 is best, calculated vs. precise
 Mean)

2.5K

5.8

64

87

210 - Please explain or comment on the question above.								
Response Rate: 50.00% (2 of 4)								
1 N/A								
2 It was pretty channeling content wise, but it was not rigorous with the	amount of work given. It was the perfect balance in my opinion.							

6.3

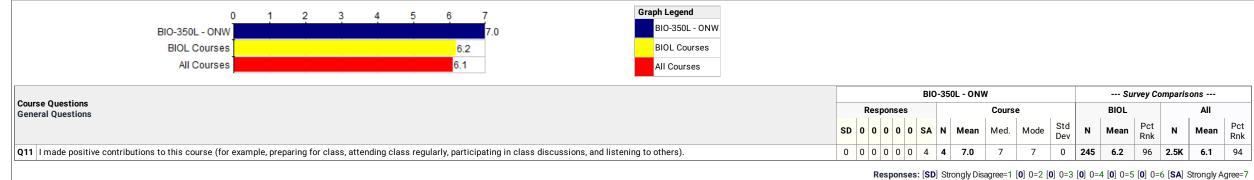
6

6

.43

245

5.8



Q12 - Please explain o	Q12 - Please explain or comment on the question above.								
Response Rate: 50.00	0 % (2 of 4)								
1 N/A									
2 I always attende	ded class and participated with my team.								

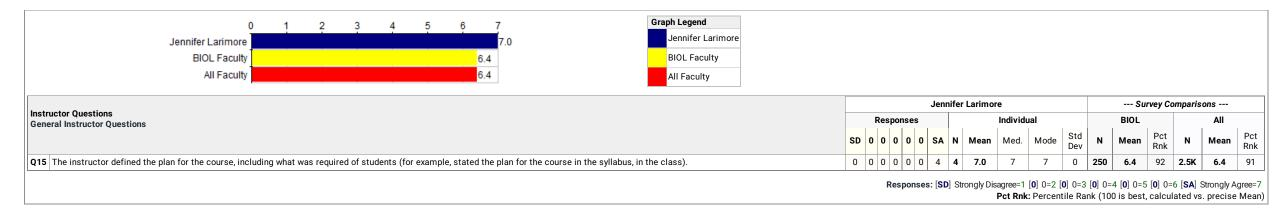
0 1	2 3		4	5			G	raph Legend								
BIO-350L - ONW	النصيعات			5.0				BIO-350L - ONW								
BIOL Courses			4.1					BIOL Courses								
All Courses			4.1					All Courses								
ourse Questions eneral Questions		Responses					BIO-350L - ONW	Course				BIOL	Survey C	omparisons	isons All	
		_	•	1/0	Е	N	Mean	Mad	Mada	Std	N		Pct		Mean	Po
	U	P	G	VG	E	N	wear	Med.	Mode	Dev	N	Mean	Rnk	N	Weall	Rn

Responses: [U] unsatisfactory=1 [P] poor=2 [G] good=3 [VG] very good=4 [E] excellent=5 Pct Rnk: Percentile Rank (100 is best, calculated vs. precise Mean)

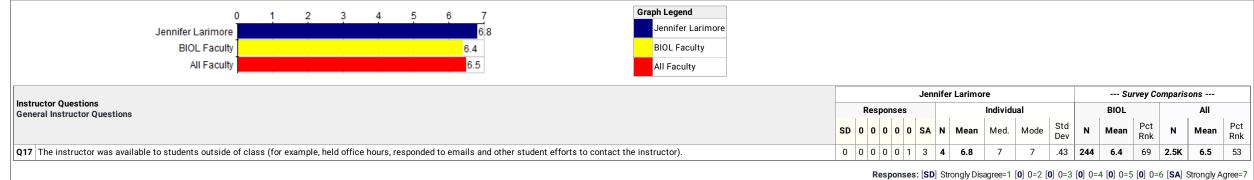
Q14 - Please explain or comment on the question above.

Response Rate: 25.00% (1 of 4)

1 Even though remote labs are not the best, I still believe that this lab did the best it could possible do.




Q1	6 - Please explain or comment on the question above.									
	Faculty	: Jennifer Larimore								
Re	sponse Rate	: 50.00% (2 of 4)								
1	Very det	ailed syllabus.								
2	N/A									



Q18 - Please	8 - Please explain or comment on the question above.									
Facul	Ity: Jennifer Larimore									
Response Ra	ate: 50.00% (2 of 4)									
1 N/A										
2 Dr. La	rimore has scheduled office hours and answers emails in a reasonable time.									

0 Jennifer Larimore BIOL Faculty All Faculty		4 5	6.3 6.4	7.0	Graph Legend Jennifer Larimore BIOL Faculty All Faculty															
Instructor Questions General Instructor Questions							Res	sponses		Jenni	fer Larimor	e Individu	Jal			Si BIOL	urvey C	compariso	ns All	
						SD	0 0	0 0	0 5	SA N	l Mean	Med.	Mode	Std Dev	N	Mean	Pct Rnk	N	Mean	P Ri
219 The instructor clarified material that required further explanation (for example, listened to questions, responded to students).						-	0 0	0 0	-	4 4	7.0	-	-	0	250	6.3	92	2.5K	6.4	8

		plain or comment on the question above.
	Faculty:	Jennifer Larimore
Resp	ponse Rate:	50.00% (2 of 4)
1	She does	answer questions directly.
2	N/A	

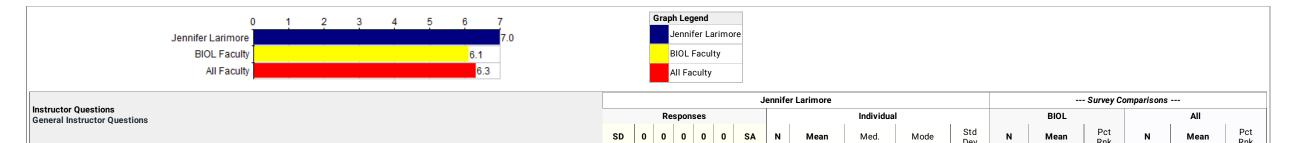


	Jennifer Larimore														Survey Comparisons						
Instructor Questions General Instructor Questions	Responses										Individual			BIOL							
	SD	0	0	0	0	0	SA	•	N	Mean	Med.	Mode	Std Dev	N	Mean	Pct Rnk	N	Mean	Pct Rnk		
Q21 The instructor treated students with respect.	0	0	0	0	0	0	4		4	7.0	7	7	0	250	6.6	81	2.5K	6.7	77		

 Responses:
 [SD]
 Strongly Disagree=1
 [0]
 0=2
 [0]
 0=3
 [0]
 0=4
 [0]
 0=5
 [0]
 0=6
 [SA]
 Strongly Agree=7

 Pct Rnk:
 Percentile
 Rank
 (100 is best, calculated vs. precise
 Mean)

Q22 - Please exp	plain or comment on the question above.
Faculty:	Jennifer Larimore
Response Rate:	50.00% (2 of 4)
1 N/A	
2 I have only	y ever been treated with respect by Dr. Larimore.



SD	0	0	0	0	0	SA	N	Mean	Med.	Mode	Std Dev	N	Mean	Pct Rnk
0	0	0	0	0	0	4	4	7.0	7	7	0	247	6.1	94
	SD 0	SD 0 0 0	SD 0 0 0 0 0 0	SD 0 0 0 0 0 0 0 0	SD 0 0 0 0 0 0 0 0 0 0 0	SD 0 0 0 0 0 0 0 0 0 0 0 0 0	SD 0 0 0 0 SA 0 0 0 0 0 0 4	SD 0 0 0 0 SA N 0 0 0 0 0 0 4 4				Dev	SD 0 0 0 0 SA N Mean Med. Mode Dev N	SD 0 0 0 0 SA N Mean Med. Mode Dev N Mean

0=5 [0] 0=6 [SA] Strongly Agree=7 Pct Rnk: Percentile Rank (100 is best, calculated vs. precise Mean)

Ν

2.5K


Mean

6.3

Rnk

91

Q24 - Please explain or comment on the question above.	
Faculty: Jennifer Larimore	
Response Rate: 50.00% (2 of 4)	
1 N/A	
2 Everything was detailed in the syllabus.	



							Jennifer Larimo	re	Survey Comparisons							
Instructor Questions General Instructor Questions		Responses						Individual				BIOL		All		
	U	Р	G	VG	E	N	Mean	Med.	Mode	Std Dev	N	Mean	Pct Rnk	Ν	Mean	Pct Rnk
Q25 Overall rating of the teaching of the course.	0	0	0	0	4	4	5.0	5	5	0	251	4.2	92	2.5K	4.4	92

Responses: [U] unsatisfactory=1 [P] poor=2 [G] good=3 [VG] very good=4 [E] excellent=5 Pct Rnk: Percentile Rank (100 is best, calculated vs. precise Mean)

Q26 - Please explanation on the question above. Faculty: Jennifer Larimore Response Rate: 25.00% (1 of 4) 1 For an online lab, this was excellent