2019 Spring Evaluations 19/SP (2019)

Agnes Scott College Agnes Scott

Course: BIO-330 A - Diseases of the Nervous System Department: BIOL

Responsible

Faculty: Jennifer Larimore


Responses / Expected: 4 / 14 (28.57%)

6.1 Strong Disagreement to Strong Agree (36 responses)

4.4 unsatisfactory to excellent (8 responses)

Overall Mean: 3.0 Class year (4 responses)

2.3 Reason for taking course (4 responses)



BIO-330 - A --- Survey Comparisons ---**Student Demographics BIOL** ΑII Responses Course **Student Year/Course Selection** Std Pct Pct S Mean Mode Med. Mean Mean Dev Rnk Rnk Q1 What is your class year? 3.0 3 3 0 71 0 4 0 146 2.6 54 1.7K 2.3

Responses: [FY] first year=1 [S] sophomore=2 [J] junior=3 [S] senior=4 [MAT] MAT=5 [P] PBPM=6

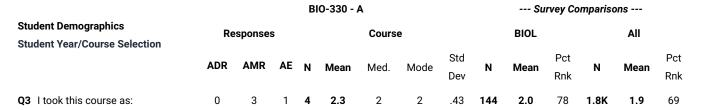
Pct Rnk: Percentile Rank (100 is best, calculated vs. precise Mean)

Q2 - If your class year is other, please specify.

Response Rate: No participants responded to this question. (0 of 4)







Responses: [ADR] a distributional requirement=1 [AMR] a major/minor requirement=2 [AE] an elective=3

Pct Rnk: Percentile Rank (100 is best, calculated vs. precise Mean)

Q4 - If the reason you took the course is other, please explain.

Response Rate: No participants responded to this question. (0 of 4)



BIU-33U - V

--- Survey Comparisons ---

 Course Questions
 Responses
 Course
 BIOL
 All

 SD
 0
 0
 0
 0
 0
 SA
 N
 Mean
 Med
 Mode
 N
 Mean
 Pct Rnk
 N
 Mean
 Pct Rnk

 Q5
 There were aspects of the course that were especially effective in helping you learn.
 0
 0
 0
 0
 0
 0
 0
 0
 0
 0
 0
 0
 0
 0
 0
 0
 0
 0
 0
 0
 0
 0
 0
 0
 0
 0
 0
 0
 0
 0
 0
 0
 0
 0
 0
 0
 0
 0
 0
 0
 0
 0
 0
 0
 0
 0
 0
 0
 0
 0
 0
 0
 0
 0
 0
 0
 0
 0
 0
 0
 0
 0
 0
 0
 0
 0
 0
 0
 0
 0
 0</td


Responses: [SD] Strongly Disagree=1 [0] 0=2 [0] 0=3 [0] 0=4 [0] 0=5 [0] 0=6 [SA] Strongly Agree=7

Pct Rnk: Percentile Rank (100 is best, calculated vs. precise Mean)

Q6 - Please explain or comment on the question above .

Response Rate: 25.00% (1 of 4)

1 I think that the student lectures helped (when I was the lecturer) since it forced me to really know the material



There were aspects of the course that were not 2.5 1,2,3,4 1.12 **146** 37 effective in helping you learn.

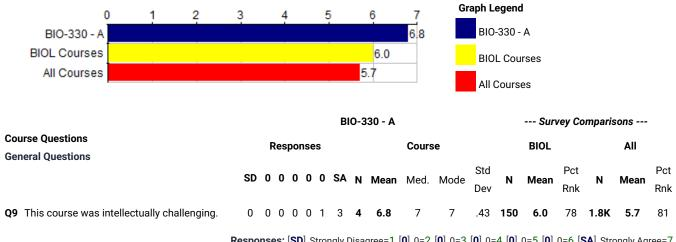
Responses: [SD] Strongly Disagree=1 [0] 0=2 [0] 0=3 [0] 0=4 [0] 0=5 [0] 0=6 [SA] Strongly Agree=7

Pct Rnk: Percentile Rank (100 is best, calculated vs. precise Mean)

Q8 - Please explain or comment on the question above.

Response Rate: 50.00% (2 of 4)

2 I don't know if I'm going to remember a lot of the content we covered since all of the tests were open note.



Responses: [SD] Strongly Disagree=1 [0] 0=2 [0] 0=3 [0] 0=4 [0] 0=5 [0] 0=6 [SA] Strongly Agree=7

The end of a course manuscript, while it is a skill needed. when talking to my classmates, some of us do not really know the best way to start. More check-ins are needed and perhaps a one on one meeting.

PCT KNK: Percentile Rank (100 is pest, calculated vs. precise Mean)

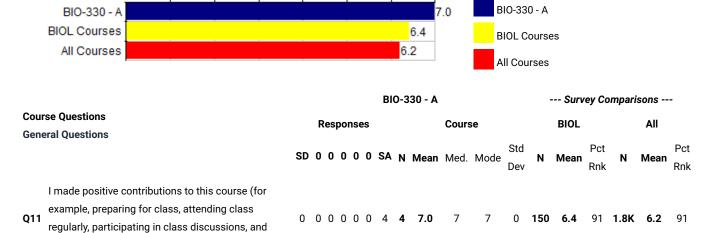
Q10 - Please explain or comment on the question above.

Response Rate: 25.00% (1 of 4)

listening to others).

Survey Report

1 We had to write a manuscript with a novel hypothesis of potentially publishable quality, which was definitely challenging.



Responses: [SD] Strongly Disagree=1 [0] 0=2 [0] 0=3 [0] 0=4 [0] 0=5 [0] 0=6 [SA] Strongly Agree=7

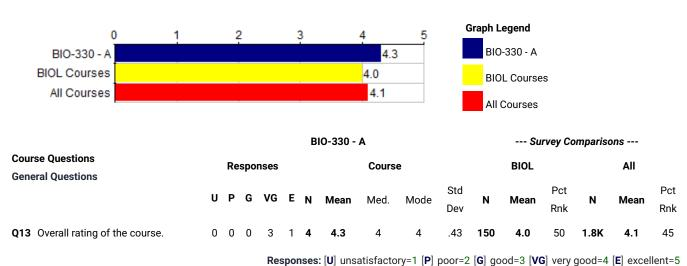
Pct Rnk: Percentile Rank (100 is best, calculated vs. precise Mean)

Graph Legend

Q12 - Please explain or comment on the question above.

Response Rate: 25.00% (1 of 4)

1 I did it all. The class size was small and everyone was pretty comfortable with each other



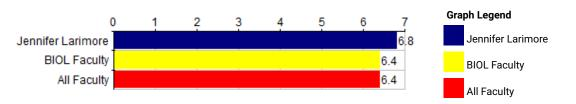
Responses: [U] unsatisfactory=1 [P] poor=2 [G] good=3 [VG] very good=4 [E] excellent=5

Pct Rnk: Percentile Rank (100 is best, calculated vs. precise Mean)

$\ensuremath{\mathsf{Q14}}$ - Please explain or comment on the question above.

Response Rate: 25.00% (1 of 4)

1 The class was very engaging and interesting.



Jennifer Larimore --- Survey Comparisons ---**Instructor Questions** Responses Individual **BIOL** ΑII **General Instructor Questions** SD 0 0 0 0 SA N Mean Med. Mode The instructor defined the plan for the course, including what was required of students (for Q15 0 0 0 0 0 1 3 4 .43 **149** example, stated the plan for the course in the syllabus, in the class).

Responses: [SD] Strongly Disagree=1 [0] 0=2 [0] 0=3 [0] 0=4 [0] 0=5 [0] 0=6 [SA] Strongly Agree=7

Pct Rnk: Percentile Rank (100 is best, calculated vs. precise Mean)

Q16 - Please explain or comment on the question above.

Faculty: Jennifer Larimore

Response Rate: 25.00% (1 of 4)

The plan was sort of flexible since she'd never done this type of class where the students do the lectures before, but we talked about the

schedule in-detail on the first day of class and it was always on the syllabus.



							Jen	nife	r La	rimo		Survey Comparisons							
	Instructor Questions General Instructor Questions		Responses							ı	ndivid	ual			BIOL		All		
		SD	0	0 (0 0	0	S	4 N	l M	ean	Med.	Mode	Std Dev	N	Mean	Pct Rnk	N	Mean	Pct Rnk
Q17	The instructor was available to students outside of class (for example, held office hours, responded to emails and other student efforts to contact the instructor).	0	0	0 (0 0) 2	2 2	. 4	l 6	5.5	6.5	6,7	.50	145	6.5	28	1.8K	6.4	42

Responses: [SD] Strongly Disagree=1 [0] 0=2 [0] 0=3 [0] 0=4 [0] 0=5 [0] 0=6 [SA] Strongly Agree=7

Pct Rnk: Percentile Rank (100 is best, calculated vs. precise Mean)

Q18 - Please explain or comment on the question above.

Faculty: Jennifer Larimore

Response Rate: 50.00% (2 of 4)

- 1 She was not very good at responding to emails, even if they were sent at a decent time during the day.
- 2 Dr. Larimore is always available during office hours and she was always willing to work with others' schedules



							J	enn	ifer	Larimo	-	Survey Comparisons								
Instructor Questions General Instructor Questions		Responses									Individ	ual		BIOL				All		
	·	SD	0	0	0	0	0	SA	N	Mean	Med.	Mode	Std Dev	N	Mean	Pct Rnk	N	Mean	Pct Rnk	
	The instructor election metarial that required further												Dev			KIIK			KIIK	
Q19	The instructor clarified material that required further explanation (for example, listened to questions,	0	0	0	0	0	2	2	4	6.5	6.5	6,7	.50	148	6.3	33	1.8K	6.4	40	
	responded to students).																			

Responses: [SD] Strongly Disagree=1 [0] 0=2 [0] 0=3 [0] 0=4 [0] 0=5 [0] 0=6 [SA] Strongly Agree=7

Pct Rnk: Percentile Rank (100 is best, calculated vs. precise Mean)

Q20 - Please explain or comment on the question above.

Faculty: Jennifer Larimore

Response Rate: 25.00% (1 of 4)

1 She always answered questions



							Jenn	ifer		Survey Comparisons								
Instructor Questions		F	Res	ро	nse	es				Individ			BIOL			All		
General Instructor Questions	SD	0	0	0	0	0	SA	N	Mean	Med.	Mode	Std Dev	N	Mean	Pct Rnk	N	Mean	Pct Rnk
Q21 The instructor treated students with respect.	0	0	0	0	0	1	3	4	6.8	7	7	.43	149	6.7	24	1.8K	6.6	35

Responses: [SD] Strongly Disagree=1 [0] 0=2 [0] 0=3 [0] 0=4 [0] 0=5 [0] 0=6 [SA] Strongly Agree=7

Pct Rnk: Percentile Rank (100 is best, calculated vs. precise Mean)

Q22 - Please explain or comment on the question above.

Faculty: Jennifer Larimore

Response Rate: 25.00% (1 of 4)

1 I've never felt disrespected towards or observed her disrespect someone else



	Jennifer Larimore													Survey Comparisons						
	nstructor Questions General Instructor Questions		Responses								Individual					BIOL				
•	SD	0	0	0	0	0	SA	N	Mean	Med.	Mode	Std Dev	N	Mean	Pct Rnk	N	Mean	Pct Rnk		
Q23	The instructor clearly defined how assignments would be evaluated	0	0	0	0	1	1	2	4	6.3	6.5	7	.83	147	6.3	35	1.8K	6.2	43	

Responses: [SD] Strongly Disagree=1 [0] 0=2 [0] 0=3 [0] 0=4 [0] 0=5 [0] 0=6 [SA] Strongly Agree=7

Pct Rnk: Percentile Rank (100 is best, calculated vs. precise Mean)

Q24 - Please explain or comment on the question above.

Faculty: Jennifer Larimore

Response Rate: 50.00% (2 of 4)

She gave a rubric for our paper and presentations. For tests, she wasn't explicit about it, but her grading is very straightforward and she provides feedback

2 Most of the time, sometimes this was unclear



					J	enn	iiter Lari		Survey Comparisons								
Instructor Questions General Instructor Questions		Re	spo	nses	•			Individ	ual			BIOL			All		
•	U	P	G	VG	Ε	N	Mean	Med.	Mode	Std Dev	N	Mean	Pct Rnk	N	Mean	Pct Rnk	
Q25 Overall rating of the teaching of the course.	0	0	0	2	2	4	4.5	4.5	4,5	.50	149	4.3	52	1.8K	4.4	46	

 $\textbf{Responses:} \ [\textbf{U}] \ \ \text{unsatisfactory=1} \ \ [\textbf{P}] \ \ \text{poor=2} \ \ [\textbf{G}] \ \ \text{good=3} \ \ [\textbf{VG}] \ \ \text{very good=4} \ \ [\textbf{E}] \ \ \text{excellent=5}$

Pct Rnk: Percentile Rank (100 is best, calculated vs. precise Mean)

Q26 - Please explain or comment on the question above.

Faculty: Jennifer Larimore

Response Rate: 50.00% (2 of 4)

- 1 The students did the lectures, which was interesting.
- 2 She told us that some strongly recommended that we buy a book that was written by her, but it was never needed in any part of the course.