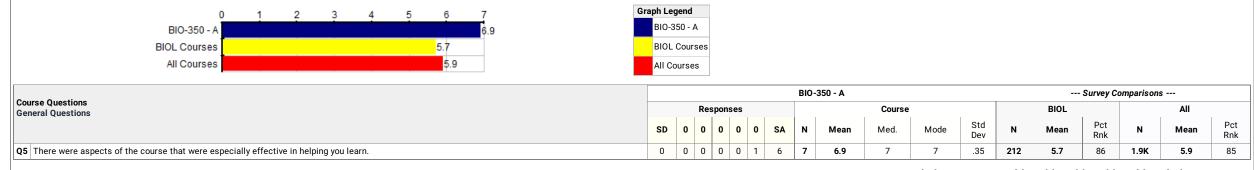


|   | BIO-350 A - Found<br>PSY-350 A - Found   |                                     |                 |        |         |     |   |     |           |            |      |            |                 | Department:                     | BIOL       |             |  |            |
|---|--|-------------------------------------|-----------------|--------|---------|-----|---|-----|-----------|------------|------|------------|-----------------|---------------------------------|------------|-------------|--|------------|
| Responsible Faculty:                                  |  |                                     | Jineur          | USCIEI |         |     |   |     |           |            |      |            | Respo           | onses / Expected:               | 7 / 15 (46 | 5 67%)      |  |            |
| Overall Mean:   | <ul><li>6.4 Strong Disag</li><li>4.4 unsatisfactor</li><li>3.2 Class year (</li><li>2.0 Reason for tag</li></ul> | greement<br>ory to exc<br>(6 respor | ellent<br>nses) | (14 re | spons   | es) | ) |     |           |            |      |            |                 |                                 | _ // IO(IC |             |  |            |
| 0   | 1 2  | 3                                   | 4               |        | 5       | 6   |   |     | Graph     | Legend     |      |            |                 |                                 |            |             |  |            |
| BIO-350 - A   | • •  | 3.2                                 |                 |        |         |     |   |     | BI        | 0-350 - A  |      |            |                 |                                 |            |             |  |            |
| BIOL Courses  |  |                                     | 3.7             |        |         |     |   |     | BI        | OL Courses |      |            |                 |                                 |            |             |  |            |
| All Courses   |  | 3.1                                 |                 |        |         |     |   |     | AI        | l Courses  |      |            |                 |                                 |            |             |  |            |
|   |  |                                     |                 |        |         |     |   | BIC | )-350 - A |            |      |            |                 |                                 | Survey C   | comparisons |  |            |
| Student Demographics<br>Student Year/Course Selection | -  |                                     |                 | Re     | sponses | s   |   |     |           | Course     |      |            |                 | BIOL                            |            |             | All  |            |
|   |  | FY                                  | s               | J      | s       | GRA | Р | N   | Mean      | Med.       | Mode | Std<br>Dev | N               | Mean                            | Pct<br>Rnk | N           | Mean   | Pct<br>Rnk |
| Q1 What is your class year?                           |  | 0                                   | 0               | 5      | 1       | 0   | 0 | 6   | 3.2       | 3          | 3    | .37        | 211             | 3.7                             | 54         | 1.9K        | 3.1  | 63         |
|   |  |                                     |                 |        |         |     |   |     |           |            |      | Re         | sponses: [FY] t | first year=1 [S] sopho<br>Pct F |            |             | ior=4 [ <b>GRA</b> ] GRAD<br>best, calculated ve |            |

| 0 1   | 2           |                  | 3  |   |             | Graph Legend   |      |            |   |              |            |            |             |            |
|---|-------------|------------------|----|---|-------------|----------------|------|------------|---|--------------|------------|------------|-------------|------------|
| BIO-350 - A   | 2.0         | 0                |    |   |             | BIO-350 - A    |      |            |   |              |            |            |             |            |
| BIOL Courses  | <b>1</b> .9 |                  |    |   |             | BIOL Courses   |      |            |   |              |            |            |             |            |
| All Courses   | 2.0         | 0                |    |   |             | All Courses    |      |            |   |              |            |            |             |            |
|   |             |                  |    |   | BIO-350 - A |                |      |            |   |              | Survey C   | omparisons |             |            |
|   |             |                  |    |   |             |                |      |            |   |              |            | •          |             |            |
| Student Demographics<br>Student Year/Course Selection |             | Responses        |    |   |             | Course         |      |            |   | BIOL         |            |            | All         |            |
| Student Demographics<br>Student Year/Course Selection | ADR         | Responses<br>AMR | AE | N | Mean        | Course<br>Med. | Mode | Std<br>Dev | N | BIOL<br>Mean | Pct<br>Rnk | N          | All<br>Mean | Pct<br>Rnk |

Q4 - If the reason you took the course is other, please explain.

Response Rate: No participants responded to this question. (0 of 7)



 Responses:
 [SD]
 Strongly Disagree=1
 [0]
 0=2
 [0]
 0=3
 [0]
 0=6
 [SA]
 Strongly Agree=7

 Pct Rnk:
 Percentile Rank
 (100 is best, calculated vs. precise Mean)

### Q6 - Please explain or comment on the question above .

Response Rate: 71.43% (5 of 7)

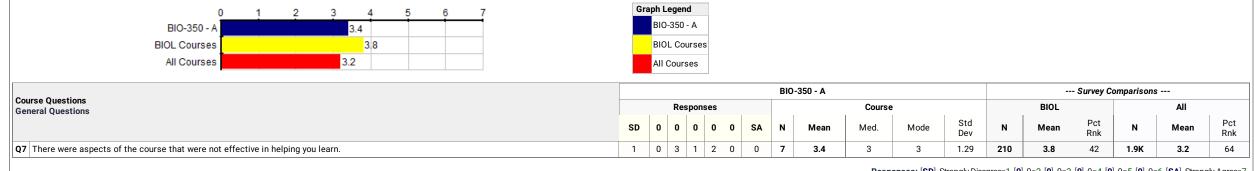
1 The powerpoints were a helpful tool in learning the concepts for each chapter. It summarized the main points of the lessons being covered each day in a concise manner.

2 The concept maps were extremely effective in helping me encode the information and retain it when needed. Although the quizzes were challenging sometimes, they pushed me to get the lectures done before each class, which helped me pay more attention during the lecture.

3 The concept maps were a great way to recall and review the topics of the week.

4 I thought that concept maps helped us better understand how the material is all connected and express that in a way that made sense to our brains.

5 I did not know any neuro topics, but now I am surprised how much I can understand an article now.



Responses: [SD] Strongly Disagree=1 [0] 0=2 [0] 0=3 [0] 0=4 [0] 0=5 [0] 0=6 [SA] Strongly Agree=7 Pct Rnk: Percentile Rank (100 is best, calculated vs. precise Mean)

#### Q8 - Please explain or comment on the question above.


Response Rate: 57.14% (4 of 7)

There was an excess amount of quizzes in this course that added more stress than helping me learn the material, especially on the article quizzes, I don't believe it is necessary since we already do presentations on those. In addition, the concept maps have not been helpful for me personally considering how time-consuming they are to make in addition to reading and taking notes on the chapter. i find ARQ's are more useful when studying for exams because it is more specific in letting us know which parts of the chapter would show up on the exam. Concept maps might be helpful to some students though so I suggest we get a choice of which weekly assignment we turn in from either ARQ's or concept maps.

2 The textbook and the lectures do not match. It is as if the lectures were derived from a completely different textbook. It felt like reading the textbook was doing more harm then good because it felt like a waste of time that we did not have that much of. The lecture slides sometimes had mistakes and did not always do a great job in explaining things. Sometimes there would just be statements without proper introduction that were quite confusing to understand if not explained properly.

3 The article presentations were a good learning experience when I was the one presenting, but a bit of a waste of time when just listening to presentation.

4 I thought that the lectures moved really quickly through the material and made it difficult to keep up with notes wise, however, there was a lot of material to cover so I understand why we had to move quickly.



| Course Questions<br>General Questions          |    |   | R | Respon | ses |   |    |          |   |      | Course |      |            |     | BIOL | ,-         | <b>-</b> | All  |            |
|--|----|---|---|--------|-----|---|----|----------|---|------|--------|------|------------|-----|------|------------|----------|------|------------|
|  | SD | 0 | 0 | 0      | 0   | 0 | SA | <b>۱</b> | N | Mean | Med.   | Mode | Std<br>Dev | N   | Mean | Pct<br>Rnk | N        | Mean | Pct<br>Rnk |
| Q9 This course was intellectually challenging. | 0  | 0 | 0 | 0      | 1   | 0 | 6  |          | 7 | 6.7  | 7      | 7    | .70        | 210 | 5.7  | 82         | 1.9K     | 5.9  | 81         |

 Responses:
 [SD]
 Strongly Disagree=1
 [0]
 0=2
 [0]
 0=4
 [0]
 0=5
 [0]
 0=6
 [SA]
 Strongly Agree=7

 Pct Rnk:
 Percentile Rank
 (100 is best, calculated vs. precise Mean)

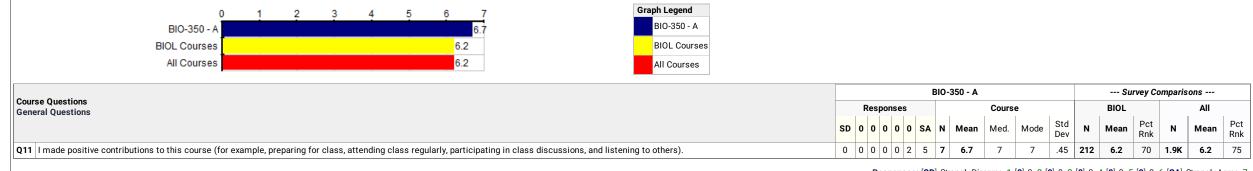
## Q10 - Please explain or comment on the question above.

Response Rate: 42.86% (3 of 7)

| 1 | The teaching and lectu | ring eased the | e complexity of the course. |
|---|------------------------|----------------|-----------------------------|
|---|------------------------|----------------|-----------------------------|

2 Not only are the concepts pretty challenging but the time in which we had to learn the material was just as challenging. However, it was very effective in teaching us the style in which learning will operate in higher level schools.

3 Not as challenging as I expected. Yes, I had to schedule more study time than other classes, but once I got the hang of it, it was not as challenging as it could be.



 Responses:
 [SD]
 Strongly Disagree=1
 [0]
 0=2
 [0]
 0=3
 [0]
 0=5
 [0]
 0=6
 [SA]
 Strongly Agree=7

 Pct Rnk:
 Percentile Rank
 (100 is best, calculated vs. precise Mean)

#### Q12 - Please explain or comment on the question above.

Response Rate: 42.86% (3 of 7)

1 I have made all of the positive contributions throughout the semester in this class.

2 I can't say I was always prepared. Managing my time in order to have done all of my assigned readings before class was sometimes quite difficult. However, I learned along the way, and improved my productivity in the class.

3 I appreciate Dr. Larimore allowing us to interrupt her lecture for questions.

| BIO-350 - A      | 3 |   | 4.1    |     |   |   |             | BIO-350 - A  |      |            |   |      |            |            |      |            |
|------------------|---|---|--------|-----|---|---|-------------|--------------|------|------------|---|------|------------|------------|------|------------|
| BIOL Courses     |   | 3 | .8     |     |   |   |             | BIOL Courses |      |            |   |      |            |            |      |            |
| All Courses      |   |   | 4.1    |     |   |   |             | All Courses  |      |            |   |      |            |            |      |            |
| ourse Questions  |   |   |        |     |   | 1 | BIO-350 - A |              |      |            |   |      | Survey C   | omparisons |      |            |
| eneral Questions |   |   | Respon | ses |   |   |             | Course       |      |            |   | BIOL |            |            | All  |            |
|                  | U | Р | G      | VG  | Е | N | Mean        | Med.         | Mode | Std<br>Dev | N | Mean | Pct<br>Rnk | N          | Mean | Pct<br>Rnl |
|                  |   |   |        |     |   |   |             |              |      |            |   |      |            |            |      |            |

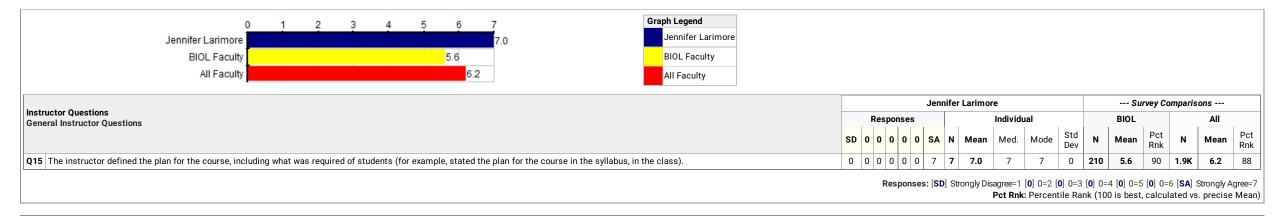
Pct Rnk: Percentile Rank (100 is best, calculated vs. precise Mean)

# Q14 - Please explain or comment on the question above.

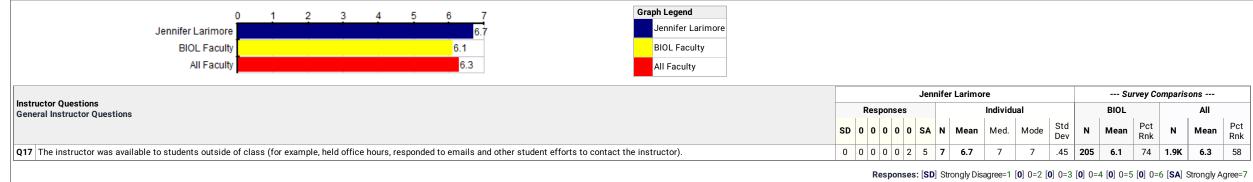
Response Rate: 28.57% (2 of 7)

1 I have been recommending Neuro 1 (and neuro major in general) for underclassmen I know

2 I definitely think this class helped with my future aspirations in preparing us with career success. It also prepared me for the rigor that is ahead of me in future courses.



| Q16  | Please exp | ain or comment on the question above.   |
|------|------------|---|
|      | Faculty:   | Jennifer Larimore   |
| Resp | onse Rate: | <b>42.86</b> % (3 of 7)   |
| 1    | We always  | had access to the plans of this course through the syllabus.                    |
| 2    | The syllab | us was clear and easy to understand and everything we needed to know was in it. |
| 3    | The syllab | us and Canvas pages were always very organized                                  |



Pct Rnk: Percentile Rank (100 is best, calculated vs. precise Mean)


| Q18 - | Please exp   | lain or comment on the question above.   |
|-------|--------------|--|
|       | Faculty:     | Jennifer Larimore  |
| Respo | onse Rate:   | 42.86% (3 of 7)  |
| 1     | The office   | hours were written by the door. For other appointments, she would accept Google calendar invites almost certainly.   |
| 2     | Sometime     | es professor doesn't answer emails timely. No office hours were listed on the syllabus so there was some confusion on when office hours were but professor was available by appointment. |
| 3     | I really enj | joyed how willing you were to meet with my group, no matter how many times, to prepare for our presentations.  |

| 0 1 2 3 4 5 6 7<br>Jennifer Larimore 6.7<br>BIOL Faculty 6.0<br>All Faculty 6.3 | Graph Legend<br>Jennifer Larimore<br>BIOL Faculty<br>All Faculty |      |       |       |      |         |            |               |      |            |     |           |            |           |           |            |
|---|--|------|-------|-------|------|---------|------------|---------------|------|------------|-----|-----------|------------|-----------|-----------|------------|
| Instructor Questions<br>General Instructor Questions                            |  |      | Respo | onses |      | lennife | er Larimor | e<br>Individu | ual  |            |     | S<br>BIOL | Curvey C   | Comparisc | ns<br>All |            |
|   |  | SD 0 | 0 0   | D O   | 0 S. | A N     | Mean       | Med.          | Mode | Std<br>Dev | N   | Mean      | Pct<br>Rnk | N         | Mean      | Pct<br>Rnk |
|   |  |      | 0 0   |       |      |         |            |               |      | .70        | 209 | 6.0       | 74         | 1.9K      | 6.3       |            |

 Responses:
 [SD]
 Strongly Disagree=1
 [0]
 0=2
 [0]
 0=4
 [0]
 0=5
 [0]
 0=6
 [SA]
 Strongly Agree=7

 Pct Rnk:
 Percentile Rank (100 is best, calculated vs. precise Mean)

| Q20 | 20 - Please explain or comment on the question above.   |
|-----|---|
|     | Faculty: Jennifer Larimore  |
| Res | esponse Rate: 28.57% (2 of 7)   |
| 1   | 1 She answered questions gladly.  |
| 2   | 2 She always listened to questions and always answered them appropriately without falling off topic and encouraged students to ask her more questions and voice their concerns. |

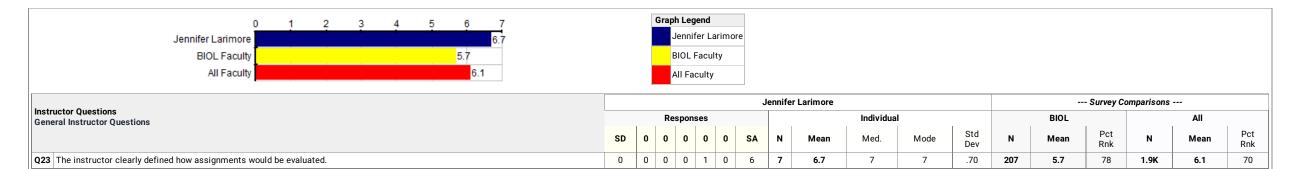


|  |    |   |   |        |     |   |    | Jennife | er Larimore |            |      |            |     |      | Survey C   | omparisons |      |            |
|--|----|---|---|--------|-----|---|----|---------|-------------|------------|------|------------|-----|------|------------|------------|------|------------|
| Instructor Questions<br>General Instructor Questions |    |   | R | espons | ses |   |    |         |             | Individual |      |            |     | BIOL |            |            | All  |            |
|  | SD | 0 | 0 | 0      | 0   | 0 | SA | N       | Mean        | Med.       | Mode | Std<br>Dev | N   | Mean | Pct<br>Rnk | N          | Mean | Pct<br>Rnk |
| Q21 The instructor treated students with respect.    | 0  | 0 | 0 | 0      | 0   | 0 | 7  | 7       | 7.0         | 7          | 7    | 0          | 210 | 6.6  | 80         | 1.9K       | 6.6  | 77         |

 Responses:
 [SD]
 Strongly Disagree=1
 [0]
 0=2
 [0]
 0=3
 [0]
 0=5
 [0]
 0=6
 [SA]
 Strongly Agree=7


 Pct Rnk:
 Percentile Rank
 (100 is best, calculated vs. precise Mean)

| Q22 | - Please explain or | or comment on the question above.                                    |
|-----|---------------------|--|
|     | Faculty: Jennif     | ifer Larimore  |
| Res | ponse Rate: 28.57%  | <b>7</b> % ( <b>2</b> of <b>7</b> )                                  |
| 1   | The instructor a    | always treated all students with respect and was very understanding. |
| 2   | And encouraged      | d/motivated students for grad school/med school.                     |



Responses: [SD] Strongly Disagree=1 [0] 0=2 [0] 0=3 [0] 0=4 [0] 0=5 [0] 0=6 [SA] Strongly Agree=7 Pct Rnk: Percentile Rank (100 is best, calculated vs. precise Mean)

| Q24 - F | Please exp | plain or comment on the question above.   |
|---------|------------|---|
|         | Faculty:   | Jennifer Larimore   |
| Respor  | nse Rate:  | <b>42.86</b> % (3 of 7)   |
| 1       | There was  | s always a rubric. I wish the essay rubric was a bit more specific though.  |
| 2       | The rubric | c for the final project was pretty broad. We knew the topics we were supposed to write about, but not the extent to which they need to be discussed or in the way that they need to be discussed. |
| 3       | Rubrics w  | vere provided for every assignment so all assignment evaluation in this course was clear.   |



| General Instructor Questions                      |   |   |   |    |   |   |      |      |      |            | -   |      |            |      |      |            |
|---|---|---|---|----|---|---|------|------|------|------------|-----|------|------------|------|------|------------|
|   | U | Р | G | VG | E | N | Mean | Med. | Mode | Std<br>Dev | N   | Mean | Pct<br>Rnk | N    | Mean | Pct<br>Rnk |
| Q25 Overall rating of the teaching of the course. | 0 | 0 | 0 | 3  | 4 | 7 | 4.6  | 5    | 5    | .49        | 210 | 4.1  | 66         | 1.9K | 4.3  | 57         |
|   |   |   |   |    |   |   |      |      |      |            |     |      |            |      |      |            |

Responses: [U] unsatisfactory=1 [P] poor=2 [G] good=3 [VG] very good=4 [E] excellent=5 Pct Rnk: Percentile Rank (100 is best, calculated vs. precise Mean)

| Q26 - Please explain or comment on the question above. |   |  |  |  |  |
|--|---|--|--|--|--|
| Faculty:   | Jennifer Larimore   |  |  |  |  |
| Response Rate:   | 14.29% (1 of 7)   |  |  |  |  |
| 1 The profes   | ssor definitely knew what she was talking about and had the knowledge for the topics she was teaching, but she did not always expand further on what was written in the lectures unless questions were asked. |  |  |  |  |